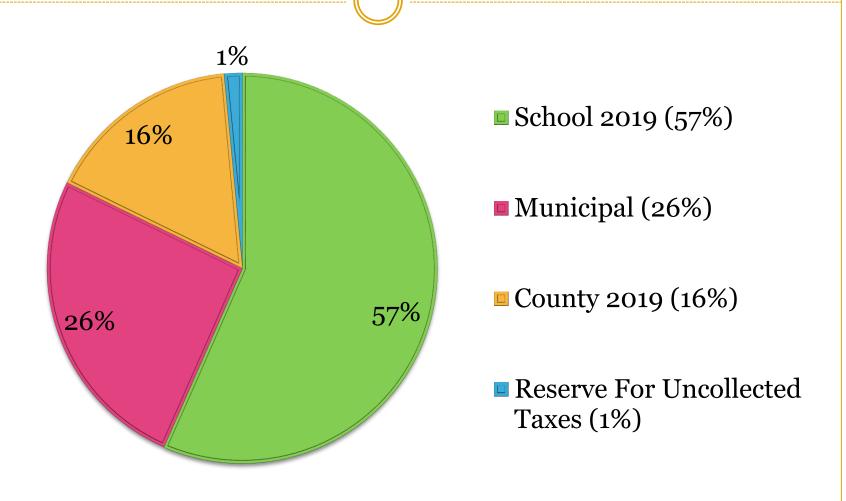
# South Orange 2020 Municipal Budget Presentation

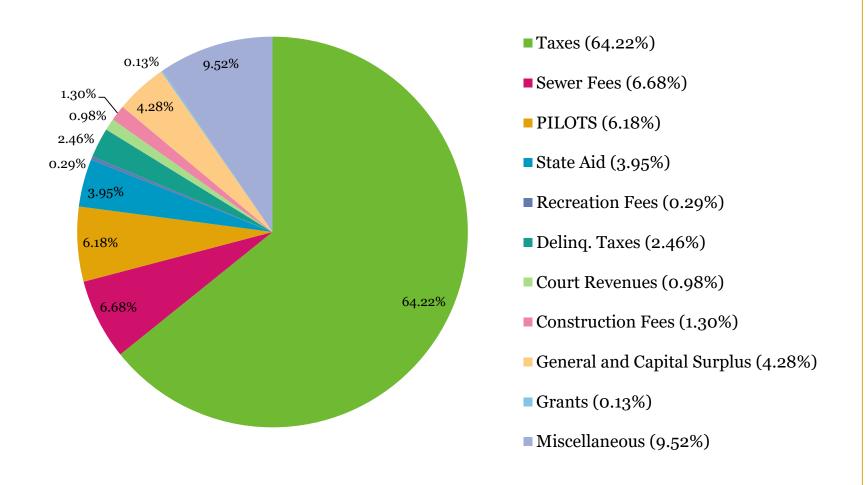
## MAY 11, 2020



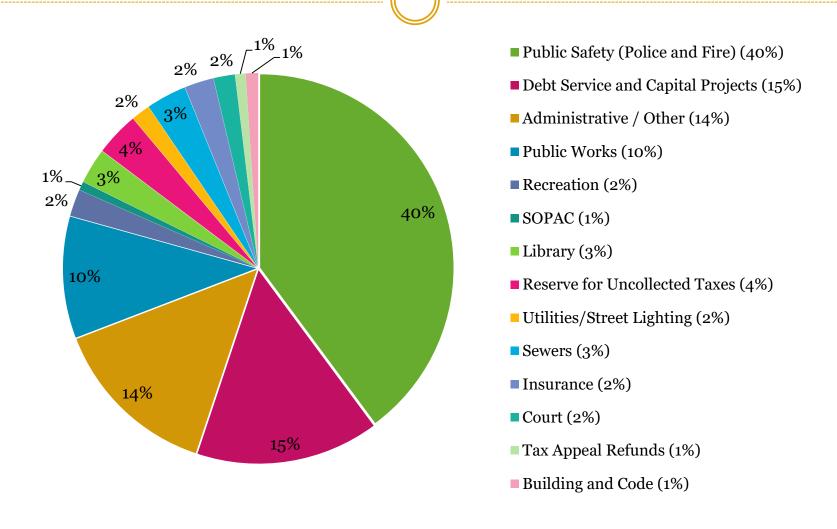
### Where Does Your Tax Dollar Go?



### Where Do Local Revenues Come From?



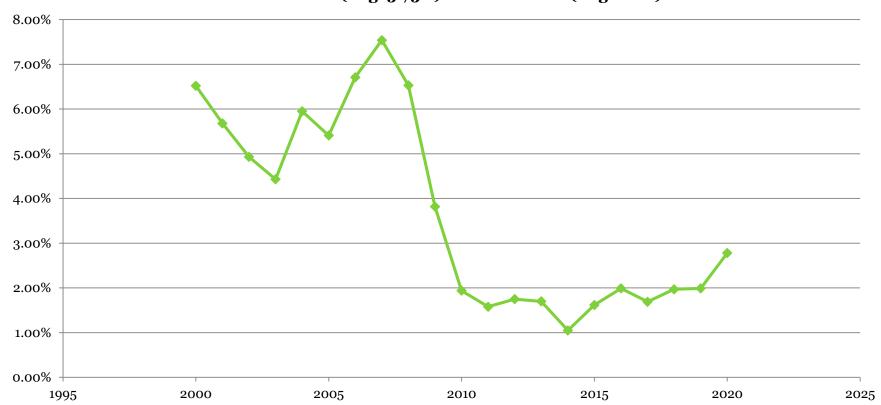
### How Do We Spend Your Money?



# How Are We Doing?

### **Annual Tax Levy Increases**

2000 - 2010 (Avg. 5.75%) vs. 2011 - 2020 (Avg. 1.8%)



# ANTICIPATED REVENUE LOSS DUE TO COVID-19

•	40% Uniform Construction Fees	- \$320,000.00
•	50% Court (Fines and Cost)	- \$363,500.00
•	75% Interest on Investments and Deposits	- \$187,500.00
•	50% General Fees and Permits (Clerks Office, I	OPW)-\$ 27,836.75
•	South Orange Summer Camp	- \$347,357.00
•	South Orange Pool	- \$184,545.00
•	Spring Recreational Sports	- \$179,480.00
•	2020 Uncollected Taxes	- \$250,000.00

Total: - \$ 1,860,218.75

### CUTS TO 2020 BUDGET



### REMOVING PREVIOUSLY ANTICIPATED NEW HIRES:

- Deputy Engineer
- Community Development Coordinator
- Recreations Part Time Events Coordinator
- Building Part Time Administrative Assistant
- Fire 3 New Hires Instead of 6
- Police New Hires

- \$ 80,000.00
- \$110,000.00
- \$ 25,000.00
- \$ 20,000.00
- \$150,000.00
- \$112,500.00

### STEPS TAKEN BY VILLAGE TO DATE

### GENERAL OPERATING & SALARY AND WAGE APPROPRIATION CUTS:

•	Reduction in Capital Expenses (CIF)	- \$ 40,000.00
•	10% Reduction in Education and Conference (All Departments)	- \$ 4,000.00
•	League of Municipalities (Cancelling for all staff and BOT)	- \$ 4,000.00
•	Planner Contract	- \$ 35,000.00
•	Code Enforcement / Building Part Time Inspectors	- \$ 57,360.00
•	Police Overtime and Part Time Crossing Guards	- \$107,190.00
•	Public Works Overtime and Part Time Labors	- \$ 53,305.00
•	Salary Adjustments (Raises and Promotions)	- \$ 50,000.00
•	Recreations Part Time Employees / Operating Cost	- \$551,245.00
•	2 Year Salary Freeze at 2% on all Employees / Layoffs	- \$238,000,00
	Total \$476,000.00 over 2 years	
•	10% Cut to Service Level Agreements:	- \$ 57,660.00

SOVCA, SOPAC, Youth Net, Community Coalition on Race and Environmental Commission

Total: - \$ 1,637,600.00

## 2020 Budget Summary

- Overall Tax Levy Increase =2.72%
- 2011-2020 Avg. Incr. 1.8% (2000-2010 5.75%)
- 2020 Average Assessed Home = \$583,868.90
- Tax Increase on Avg. Assessed Home = \$143